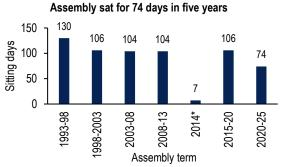



Vital Stats

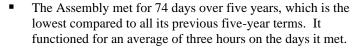
Functioning of the 7th Delhi Legislative Assembly (2020-25)

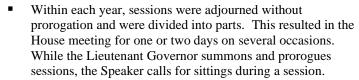
Elections to the 8th Delhi Legislative Assembly will be held on February 5, 2025. The 7th Assembly held sessions between February 2020 and December 2024. This note looks at the functioning of the Assembly during this period.

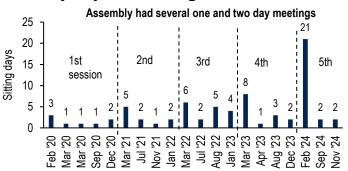
Assembly had the fewest sitting days, met for 15 days a year on average









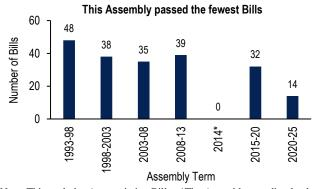


Starting month of the meeting

Sessions were summoned once in a year

Session	Parts	Summoned on	Prorogued on
1st	Five	February 20, 2020	March 3, 2021
2nd	Four	March 3, 2021	March 8, 2022
3rd	Four	March 8, 2022	March 9, 2023
4th	Four	March 9, 2023	February 7, 2024
5th	Three	February 7, 2024	

14 Bills passed in five years; none referred to Committees



Note: This excludes Appropriation Bills. *The Assembly was dissolved within a year.

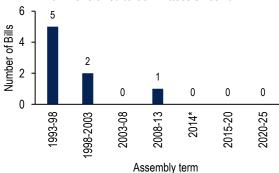
- Five Bills passed by the Assembly amended laws to increase the salaries and allowances of MLAs, Ministers, the Leader of Opposition, the Chief Whip, the Speaker, and the Deputy Speaker. These Bills were passed in the Assembly in July 2022, and received assent from the President 225 days later in February 2023. Similar Bills were passed by the previous Assembly, however, they did not receive the assent of the Lieutenant Governor.
- Bills were not referred to Committees. The last instance of a Bill being referred to a Select Committee is from 2012 (The Delhi Registration of Marriages Bill, 2012).

Subject of Bills and time taken to pass them

Bills related to	Number of Bills	Time to pass (from introduction)
Salaries of legislators	5	All passed on same day
GST amendments	5	Three passed on same day, others passed in three days
Education	1	Next day
Electricity reforms	1	Same day
Sikh Gurudwaras	1	Next day
Tourism	1	Same day
Total	14	

Note: This excludes Appropriation Bills.

No Bills referred to Committees since 2012



Note: This excludes Appropriation Bills. *The Assembly was dissolved within a year.

Atri Prasad Rout
atri@prsindia.org

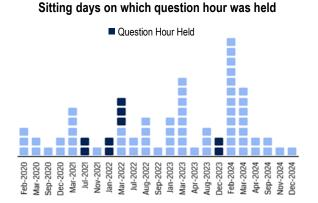
January 17, 2025

Question Hour held on nine out of 74 sitting days

- Of the 74 sitting days, Question Hour was held on nine days. Members are required to submit questions 12 days in advance. On other occasions, Assembly meetings were announced with seven days' notice on average, giving insufficient time for questions to be submitted.
- Between 2020 and 2025, MLAs asked 219 questions a year on average. Between 2019 and 2024, MPs in Lok Sabha asked 8,200 questions in a year on average.
- In 2021, the Committee on Questions examined the response to a question and concluded that the response was incorrect, amounting to a breach of privilege. It recommended that the matter be referred to the Privileges Committee. In 2022,

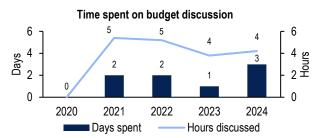
the Speaker referred the matter of unsatisfactory replies to questions to the Privileges Committee. The matter is currently pending with the Committee.

• During the Winter Session in 2024, the Speaker observed that departments such as revenue, services, land and building, and home do not submit replies to questions, undermining Question Hour.



Budget was discussed for two days on average

 State Assemblies often have separate discussions on the annual budget and expenditure budget of ministries. The Delhi Assembly combined these discussions. During this term, on average budget discussion lasted for four hours.



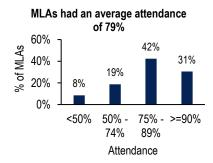
House Committees presented 17 reports; no reports presented by Financial Committees

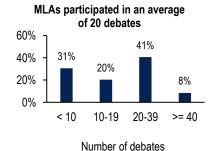
Reports presented by different Committees

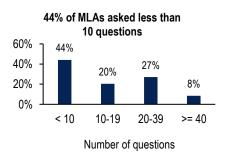
Committee	2015-20 Assembly	2020-25 Assembly
House Committees	49	17
Standing Committees	0	3
Financial Committees	0	0
Other Committees	1	0
Total	50	20

- The Assembly has 33 Committees. House Committees oversee issues such as daily business, petitions and privileges. Financial Committees examine CAG reports. Standing Committees examine working of ministries.
- The Committee on Petitions presented four reports; it had presented 27 reports in the previous term. It looked at issues such as disbursal of old age pension and functioning of OPD counters in Delhi government hospitals.

31% of MLAs had 90% or more attendance; 8% participated in more than 40 debates







- The Assembly had 62 male and 8 female members. Female MLAs had an average attendance of 83%, compared to 79% for male MLAs. Male MLAs participated in 20 debates on average, female MLAs participated in 16 debates.
- MLAs asked 15 questions on average. MLAs from the BJP asked 40 questions on average, and MLAs from the AAP asked an average of 11 questions.

Note: Data on participation of MLAs does not include Ministers, Speaker and Deputy Speaker. This data is till March 2024.

Sources: Bulletins and Session Reviews, Legislations, Committees, Present structure of the Delhi Legislature, Rules of Procedure, Committee System in Legislative Assembly of National Capital Territory of Delhi - A Handbook, Delhi Legislative Assembly (https://delhiassembly.delhi.gov.in/).

DISCLAIMER: This document is being furnished to you for your information. You may choose to reproduce or redistribute this report for non-commercial purposes in part or in full to any other person with due acknowledgement of PRS Legislative Research ("PRS"). The opinions expressed herein are entirely those of the author(s). PRS makes every effort to use reliable and comprehensive information, but PRS does not represent that the contents of the report are accurate or complete. PRS is an independent, not-for-profit group. This document has been prepared without regard to the objectives or opinions of those who may receive it.

January 17, 2025 - 2 -