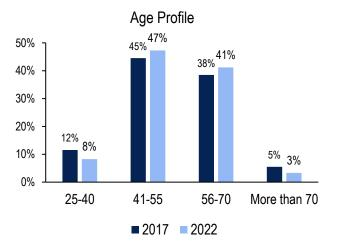
Vital Stats Profile of the 15th Gujarat Legislative Assembly

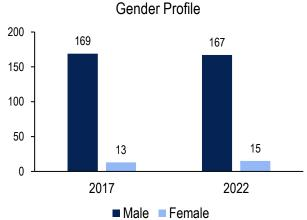
The results of the elections to the 15th Gujarat Legislative Assembly were declared on December 8, 2022. There are 182 assembly seats in the state. In this note, we analyse data on the profile of the incoming Members of Legislative Assembly (MLAs) and compare it with the previous Assembly.

BJP wins 86% of seats

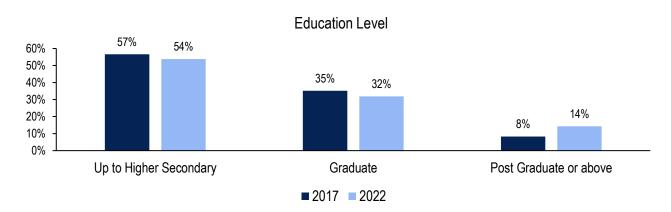
Political Party	2017	2022
Bharatiya Janata Party	108	156
Indian National Congress	68	17
Aam Aadmi Party	0	5
Samajwadi Party	0	1
Bharatiya Tribal Party	2	0
Nationalist Congress Party	1	0
Independent	3	3
Total	182	182

No significant difference in age or gender profiles





Number of MLAs with at least a post graduate degree has increased



Sources: Election Commission of India (results.eci.gov.in); Candidate Affidavits uploaded on ECI; MyNeta (https://www.myneta.info); PRS.

DISCLAIMER: This document is being furnished to you for your information. You may choose to reproduce or redistribute this report for noncommercial purposes in part or in full to any other person with due acknowledgement of PRS Legislative Research ("PRS"). The opinions expressed herein are entirely those of the author(s). PRS makes every effort to use reliable and comprehensive information, but PRS does not represent that the contents of the report are accurate or complete. PRS is an independent, not-for-profit group. This document has been prepared without regard to the objectives or opinions of those who may receive it.

Niranjana S Menon niranjana@prsindia.org		December 9, 2022
*	PRS Legislative Research Institute for Policy Research Studies	

PRS Legislative Research ■ Institute for Policy Research Studies 3rd Floor, Gandharva Mahavidyalaya ■ 212, Deen Dayal Upadhyaya Marg ■ New Delhi – 110002 Tel: (011) 2323 480, 4343 4035 ■ www.prsindia.org